









## Solano County Collaborative

## Regional Housing Element Workshops

January 26 – 11:30 am – 1:00 pm

January 27 – 6:00 pm – 8:00 pm

### Project Team

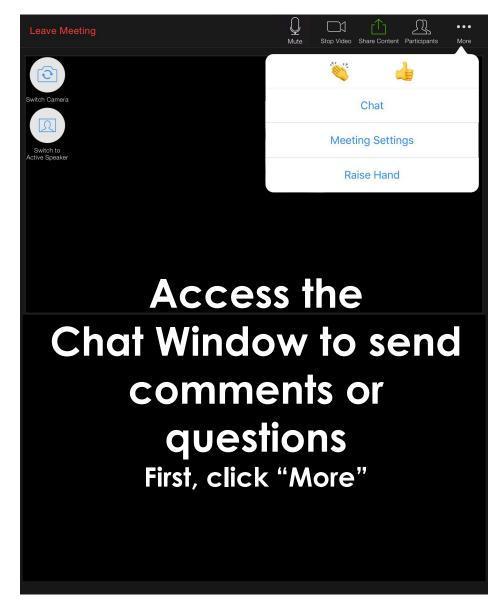
- » Solano County Transportation Agency
  - Robert Guerrero, Project Manager
- » Consultant Team
  - Jennifer Gastelum, Project Director
    - Housing Element
      - Amy Sinsheimer, Cynthia Walsh, Lucy Rollins, Nicole West
    - Safety Element
      - o Tammy Seale, Eli Krispi, Jacqueline Protsman Rohr
    - CEQA
      - Mark Teague, Patrick Hindmarsh

#### Solano County Collaborative

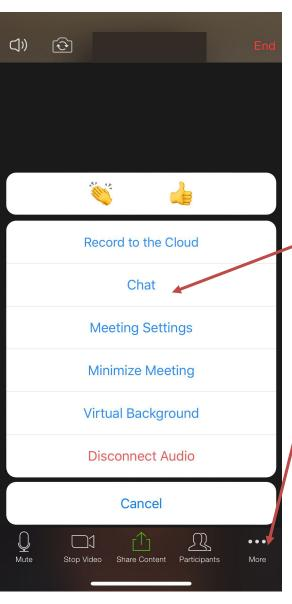




#### **Zoom Meeting Controls**



**Tablet** 



**Smart Phone** 

Access the
Chat Window to
send comments or
questions
First, click "More"

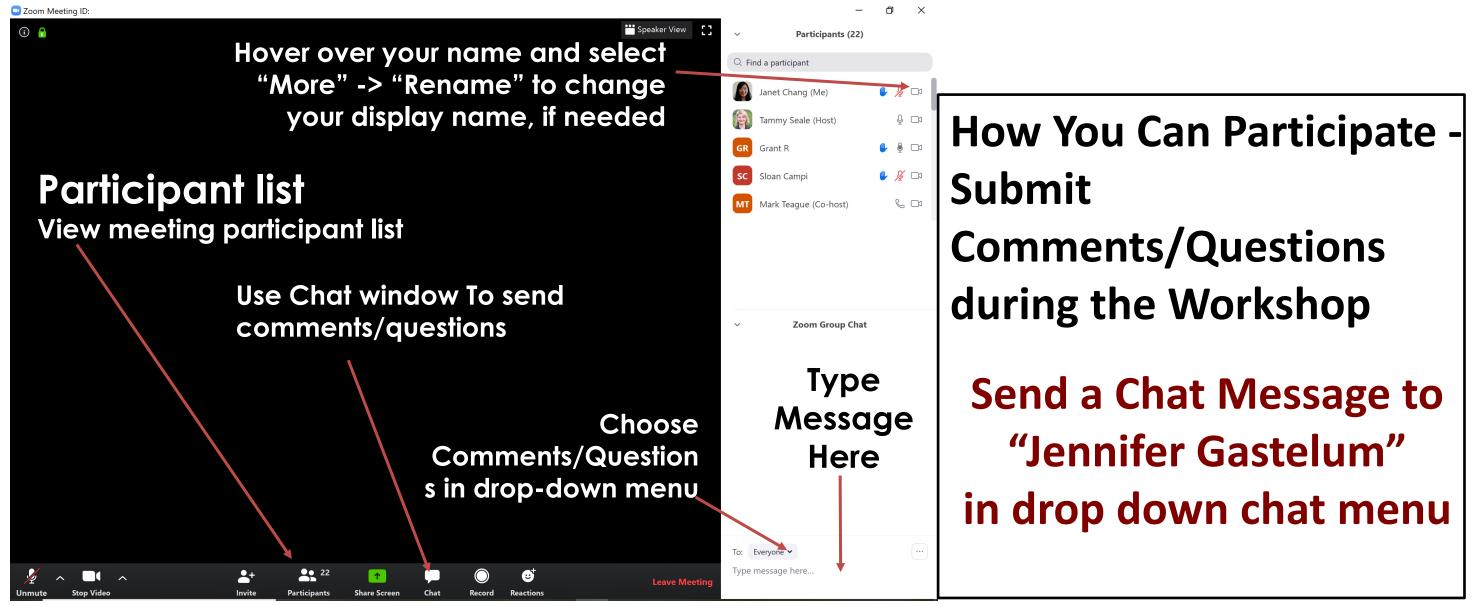


**Comments / Questions?** 

Send a Chat Message to "Jennifer Gastelum"



## **Zoom Meeting Controls**





### Help with Tech Issues


Contact: Lucy Rollins

- 1. Email: <a href="mailto:lrollins@placeworks.com">lrollins@placeworks.com</a>
- 2. Send a message in the chat to <u>Lucy Rollins</u>



## Meeting Objective

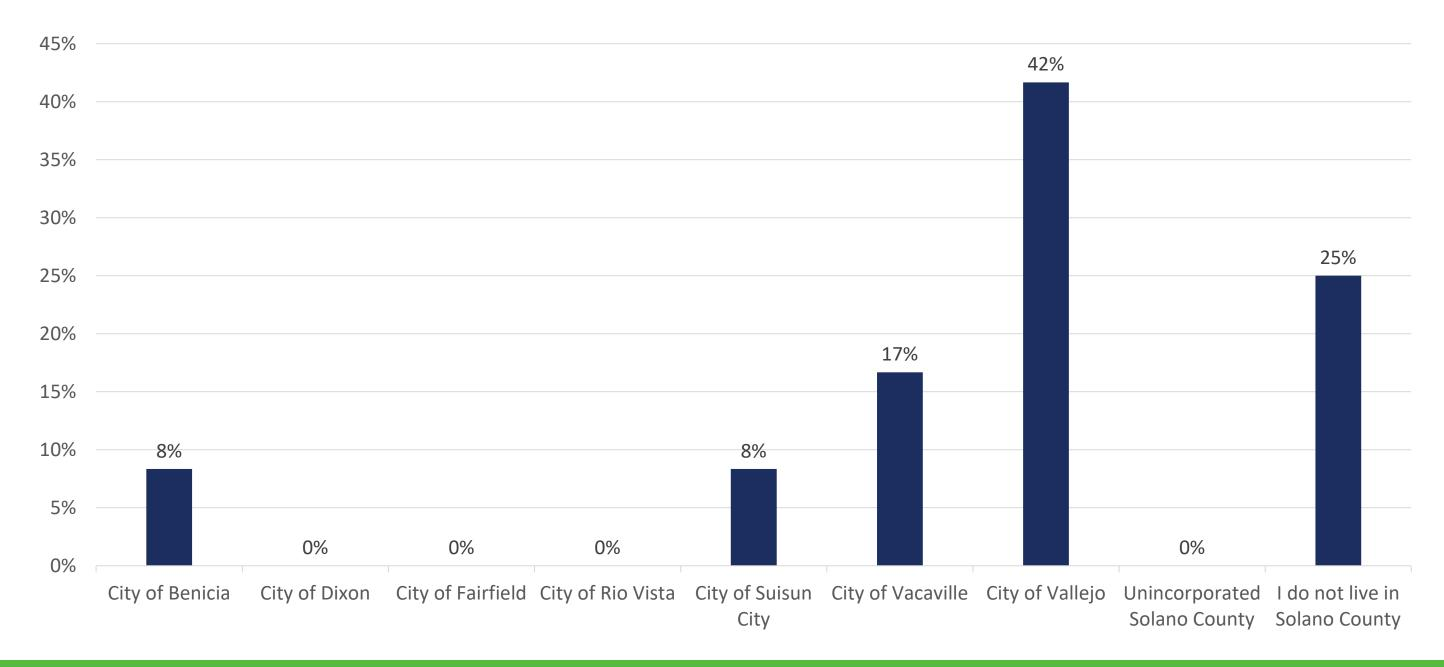
- » Provide an overview of the Housing Element Update process
- » Share information about Solano County that informs each jurisdictions housing plan
- » Gather initial community input on housing assets, issues and opportunities
- » Provide an overview of the Safety and Environmental Justice elements and gather initial input on relevant issues



# Polling Questions

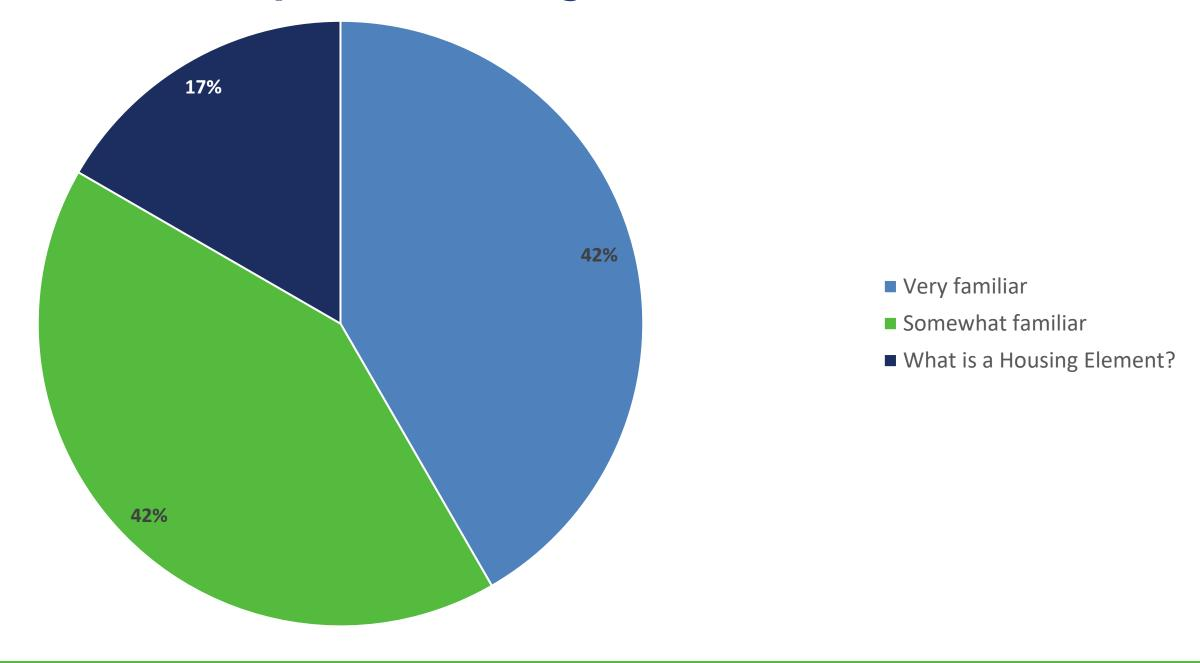


#### Do you live in Solano County? Where?





#### What is your familiarity with Housing Elements?





### What is the Housing Element?

- » One of the eight mandatory element of the General Plan
- » Must be updated every 8 years
- » Adoption Deadline: January 31, 2023
  - 6<sup>th</sup> Cycle Planning Period: January 31, 2023 January 31, 2031
  - 5<sup>th</sup> Cycle Planning Period: January 31, 2015 January 31, 2023
- » Plan for accommodating the jurisdiction's "fair share" of the regional housing need



## What does the Housing Element Include?

Regional Effort Housing Needs Assessment

Analysis of existing and projected housing needs

Fair Housing Assessment

 Identifies fair housing issues and strategies to address any barriers to fair housing

**Housing Sites Inventory** 

Inventory of land to accommodate housing

**Constraints Analysis** 

 Analysis of potential constraints to housing (i.e. Permit processing procedures, fees, etc.)

**Evaluation of Past Performance** 


 Evaluates implementation progress on the past Housing Element

Goals, Policies, Programs

 Includes new programs to comply with state law and reflect the plan for accommodating the communities needs

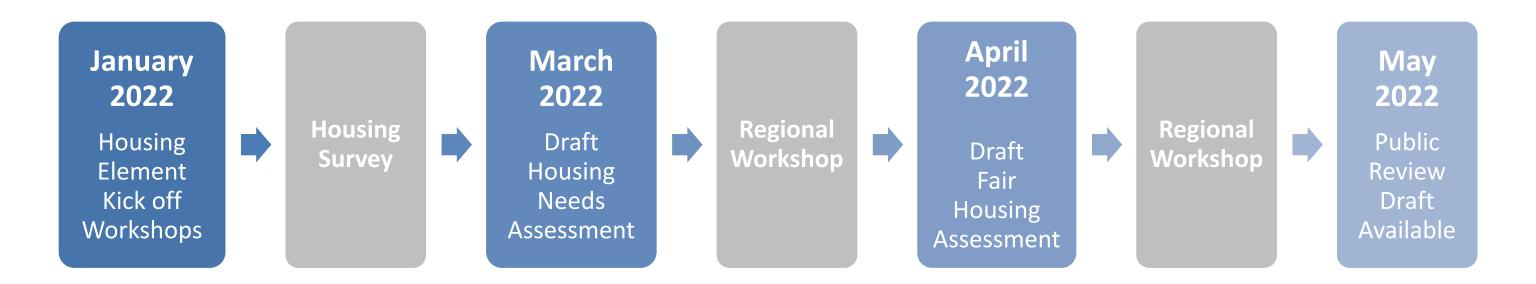


#### Public Outreach Opportunities





## Schedule – Regional Efforts



## Key Terms and Acronyms

**HCD – Department of Housing and Community Development** 

**COG – Council of Government** 

**ABAG – Association of Bay Area Governments** 

**RHNA – Regional Housing Needs Allocation** 

**HE – Housing Element** 

**APR – Annual Progress Report** 

SB - Senate Bill

AB – Assembly Bill



#### How is the RHNA Determined?

State Role

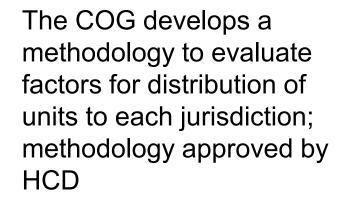


The State projects future housing needs at various income levels and allocates units to COGs Statewide

Total RHNA = 2,502,971



#### Regional Role



**ABAG RHNA = 441,174 Solano County Subregion = 10,992** 



#### Local Role

Cities and counties are allocated units they must then find ways to accommodate – enough land at appropriate densities





## Solano County RHNA (by jurisdiction)

| Jurisdiction             | Very Low<br>Income | Low<br>Income | Moderate<br>Income | Above Moderate<br>Income | Total  | 5 <sup>th</sup> Cycle<br>RHNA |
|--------------------------|--------------------|---------------|--------------------|--------------------------|--------|-------------------------------|
| Benicia                  | 212                | 127           | 123                | 288                      | 750    | 327                           |
| Dixon                    | 113                | 62            | 62                 | 179                      | 416    | 197                           |
| Fairfield                | 792                | 464           | 539                | 1,274                    | 3,069  | 3,100                         |
| Rio Vista                | 79                 | 41            | 50                 | 157                      | 327    | 299                           |
| Suisun City              | 160                | 95            | 98                 | 267                      | 620    | 505                           |
| Vacaville                | 677                | 404           | 409                | 1,105                    | 2,595  | 1,084                         |
| Vallejo                  | 690                | 369           | 495                | 1,346                    | 2,900  | 1,362                         |
| Unincorporated<br>Solano | 80                 | 50            | 56                 | 129                      | 315    | 103                           |
| Total                    | 2,803              | 1,612         | 1,832              | 4,745                    | 10,992 | 6,877                         |

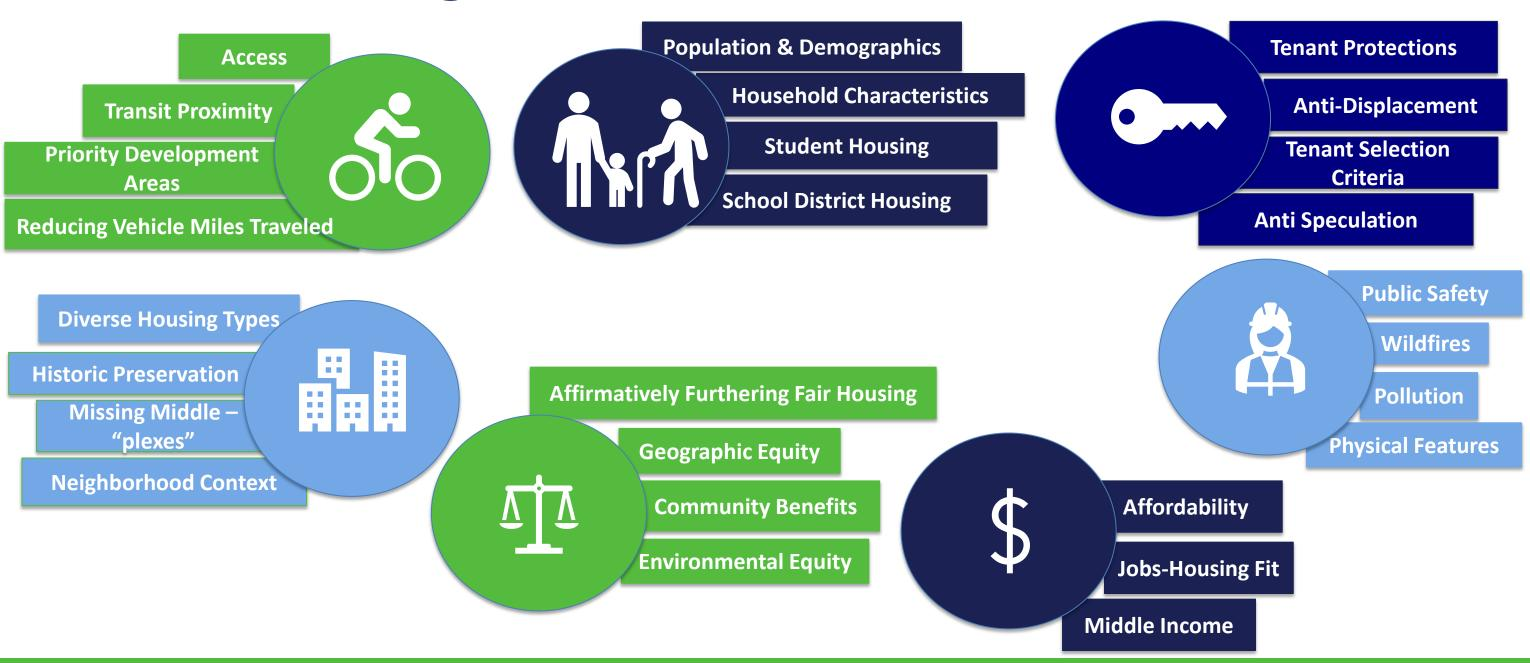


#### Ways to Accommodate the RHNA

Starting with sites from the 5<sup>th</sup> cycle element Focus on sites larger than 0.5 acres and smaller than 10 acres Look and Vacant and Underutilized sites Projected Accessory Dwelling Units (ADU) Pipeline Projects



### Fair Housing Consideration – AB 686

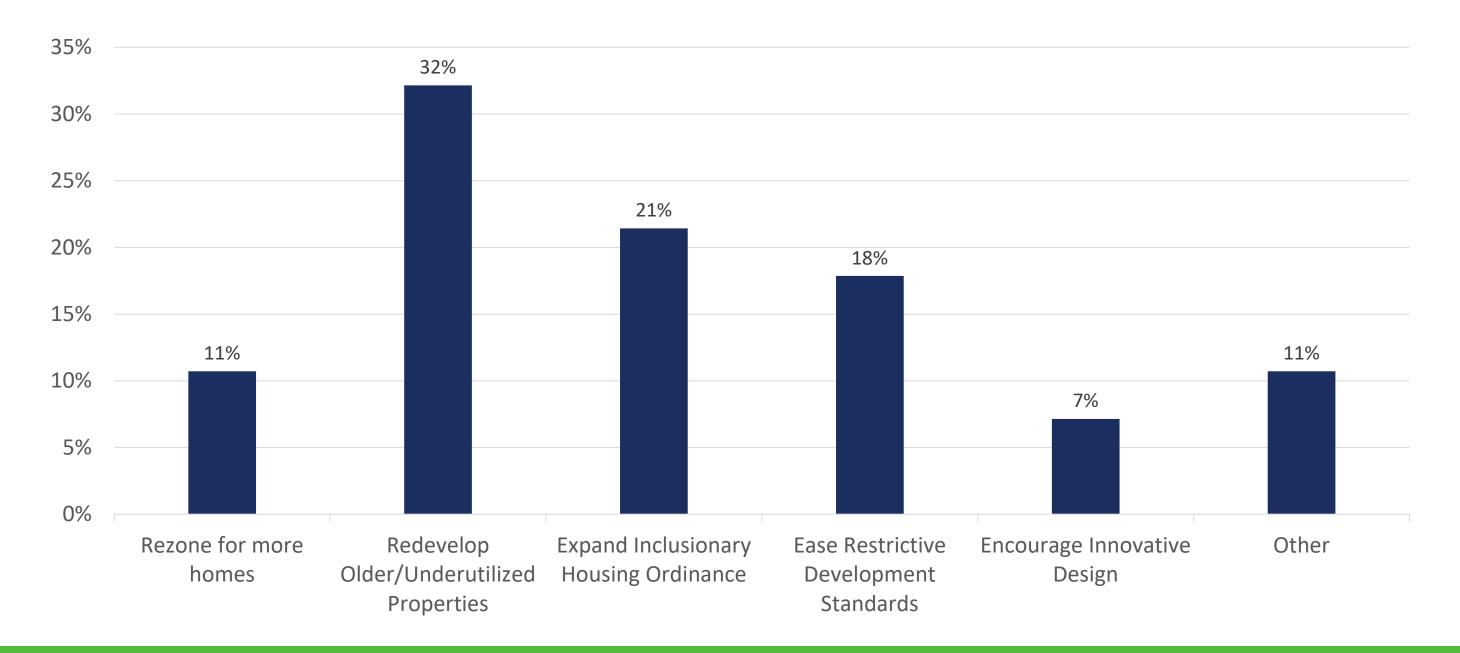




# Polling Questions

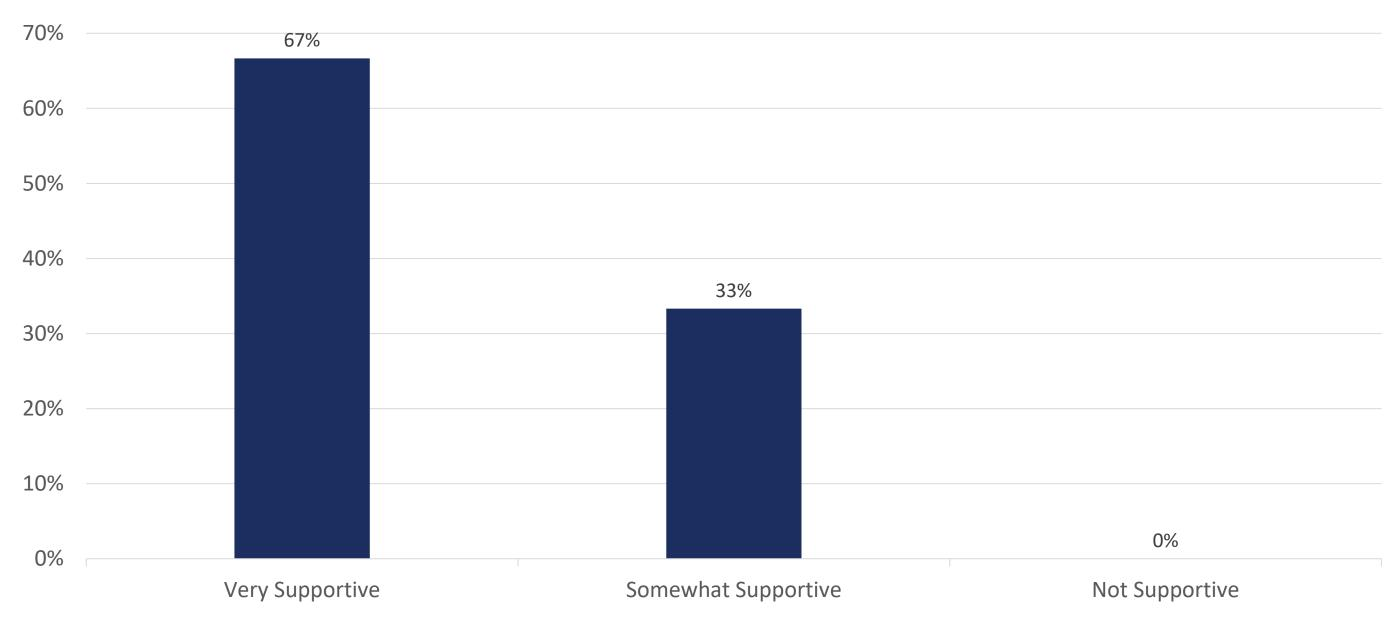


#### Which housing strategies should be prioritized and pursued?



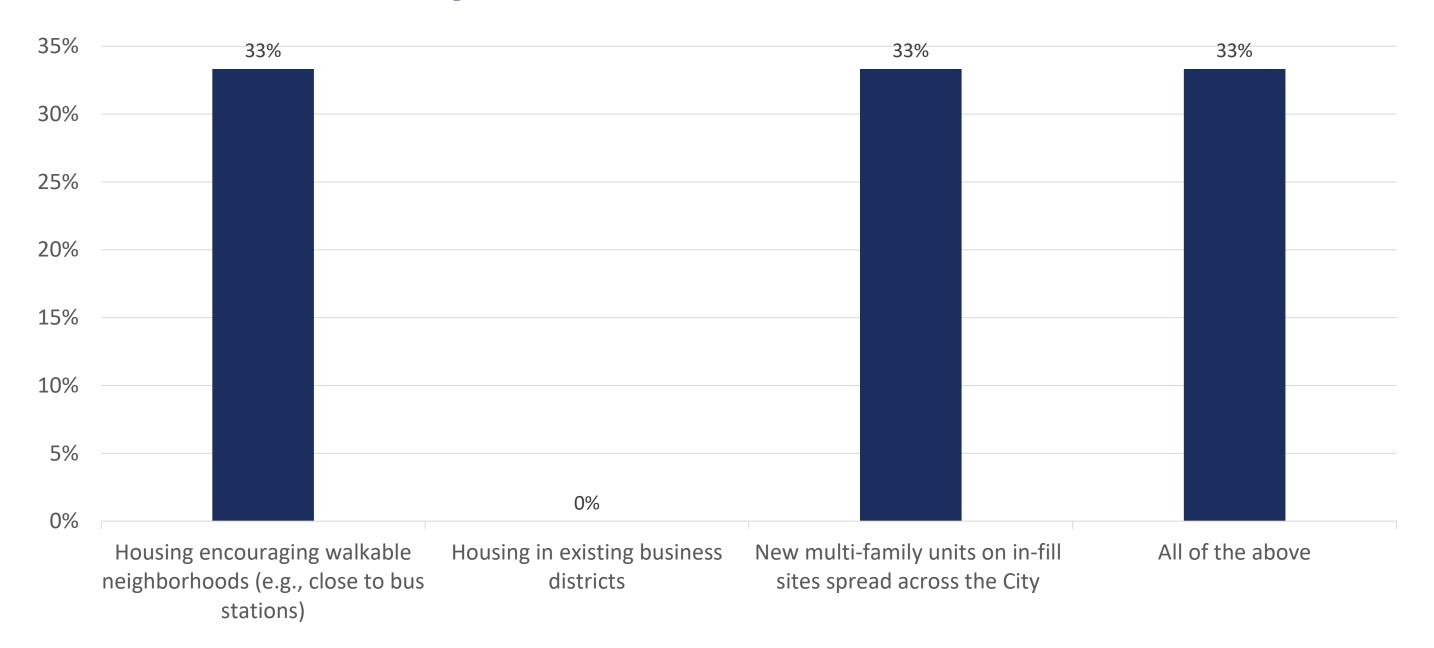


## How do you feel about adding residential uses to underutilized retail centers (i.e., in parking lot)?



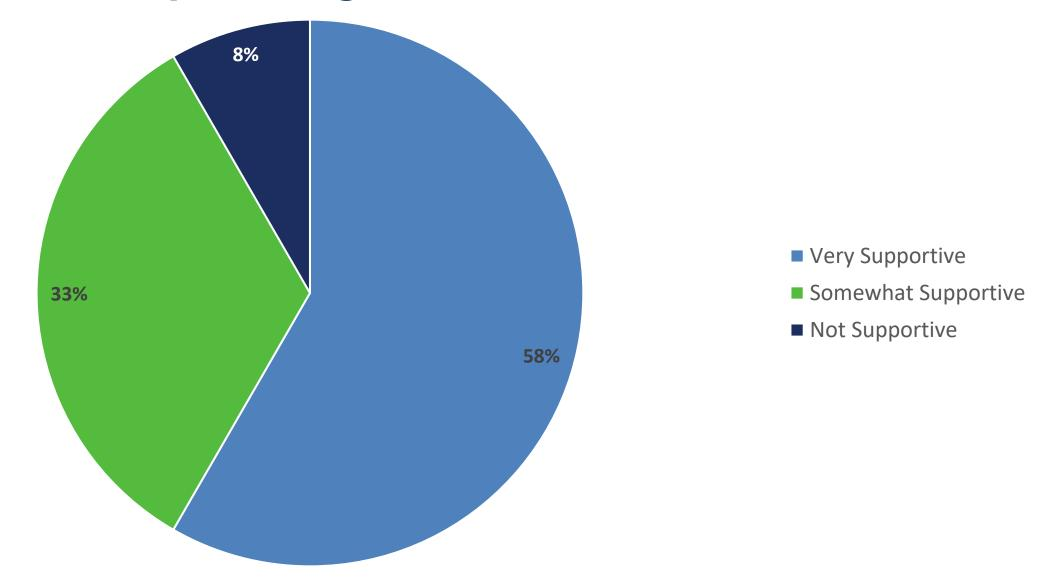


#### What is the most important consideration for location?





# How do you feel about replacing underperforming/obsolete businesses (e.g., big box retail stores) with residential uses and/or community serving uses in retail or office centers?





#### Income Categories

- State and HUD define affordability level
- > Area Median Income for Solano County = \$99,300

| Income Level  | Persons Per Household |          |           |           |           |  |
|---------------|-----------------------|----------|-----------|-----------|-----------|--|
|               | 1                     | 2        | 3         | 4         | 5         |  |
| Extremely Low | \$20,450              | \$23,350 | \$26,250  | \$29,150  | \$31,500  |  |
| Very Low      | \$34,000              | \$38,850 | \$43,700  | \$48,550  | \$52,450  |  |
| Low           | \$54,350              | \$62,100 | \$69,850  | \$77,600  | \$83,850  |  |
| Median        | \$69,500              | \$79,450 | \$89,350  | \$99,300  | \$107,250 |  |
| Moderate      | \$83,400              | \$95,300 | \$107,250 | \$119,150 | \$128,700 |  |



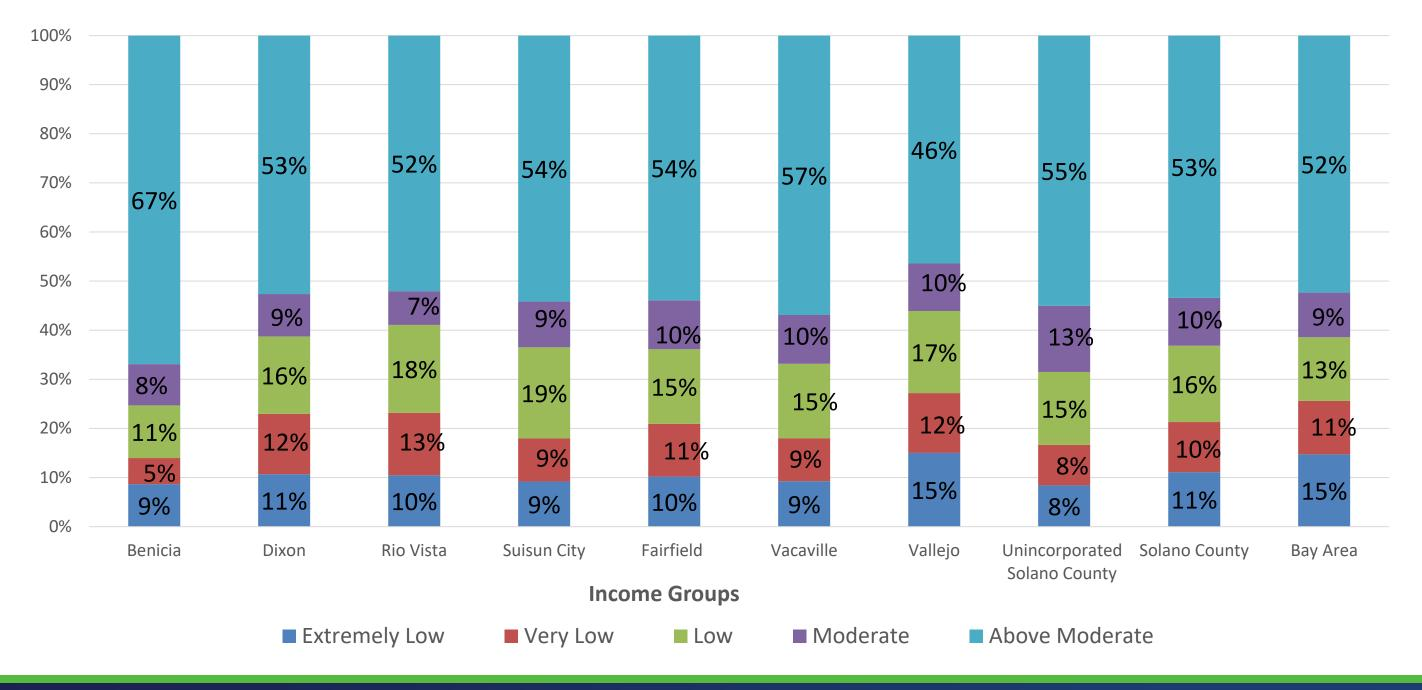
#### Who is considered Low Income?

- » HCD 2021 Median Income for a household of four in Solano County: \$99,300
  - A household of four earning 80% or less of the median income (≤\$77,600) is considered low income
  - Approximately 37% of households in Solano County fall into the lower income category

| Income Category | Percent of Median<br>Income | Typical Occupations  |
|-----------------|-----------------------------|--|
| Extremely Low   | 30%                         | Part-Time Employees, Social Security Income<br>Recipients  |
| Very Low        | 50%                         | Personal Care Aides, Veterinary Assistants                 |
| Low             | 80%                         | Graphic Designers, School Social Workers, Mail<br>Carriers |



## Solano County Households





#### How Affordable is Solano County?

- » Median Sales Price Countywide (December 2021): \$569,000
- » Based on 2021 Median Income \$99,300
  - Maximum Affordable Sale Price:
    - Moderate Income: \$404,000
    - Low-Income: \$206,000

| Community                       | Median Sales Price                        |
|---------------------------------|---|
| Benicia                         | \$695,000                                 |
| Dixon                           | \$596,500                                 |
| Fairfield                       | \$575,000                                 |
| Rio Vista                       | \$480,000                                 |
| Suisun City                     | \$552,500                                 |
| Vacaville                       | \$585,000                                 |
| Vallejo                         | \$560,000                                 |
| Unincorporated Solano<br>County | \$810,580<br>\$449K - \$1.1M <sup>1</sup> |



Sources: Zillow.com and Realtor.com, December 2021

<sup>&</sup>lt;sup>1</sup> Average of 8 properties and high and low of listings

## How Affordable is Solano County?

» Median Rent Countywide (December 2021):

Three Bedroom: \$2,314

Two Bedroom: \$1,617

» Based 2021 Median Income \$99,300

Maximum Affordable Rent:

• Moderate Income: \$2,570

• Low-Income: \$1,640

| Jurisdiction             | Includes 2-, 3- & 4-<br>Bedrooms Listings | # of<br>listings |
|--------------------------|---|------------------|
| Benicia                  | \$2,613                                   | 13               |
| Dixon                    | \$2,982                                   | 5                |
| Fairfield                | \$2,901                                   | 34               |
| Rio Vista                | \$2,331                                   | 10               |
| Suisun City              | \$2,825                                   | 6                |
| Vacaville                | \$2,729                                   | 25               |
| Vallejo                  | \$2,603                                   | 47               |
| Unincorporated<br>Solano | n/a                                       |                  |

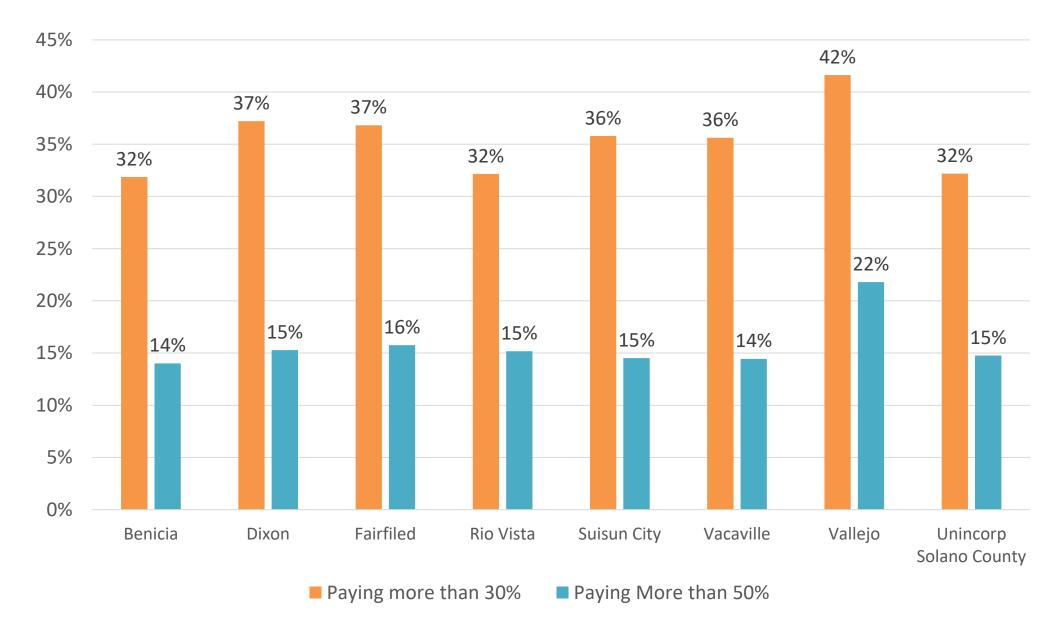
Sources: HUD, 2021 and Zillow



## Who is affected by high prices?

- » Housing Cost Burden refers to households overpaying for housing
- » Overpayment=

Paying more than 30% for housing



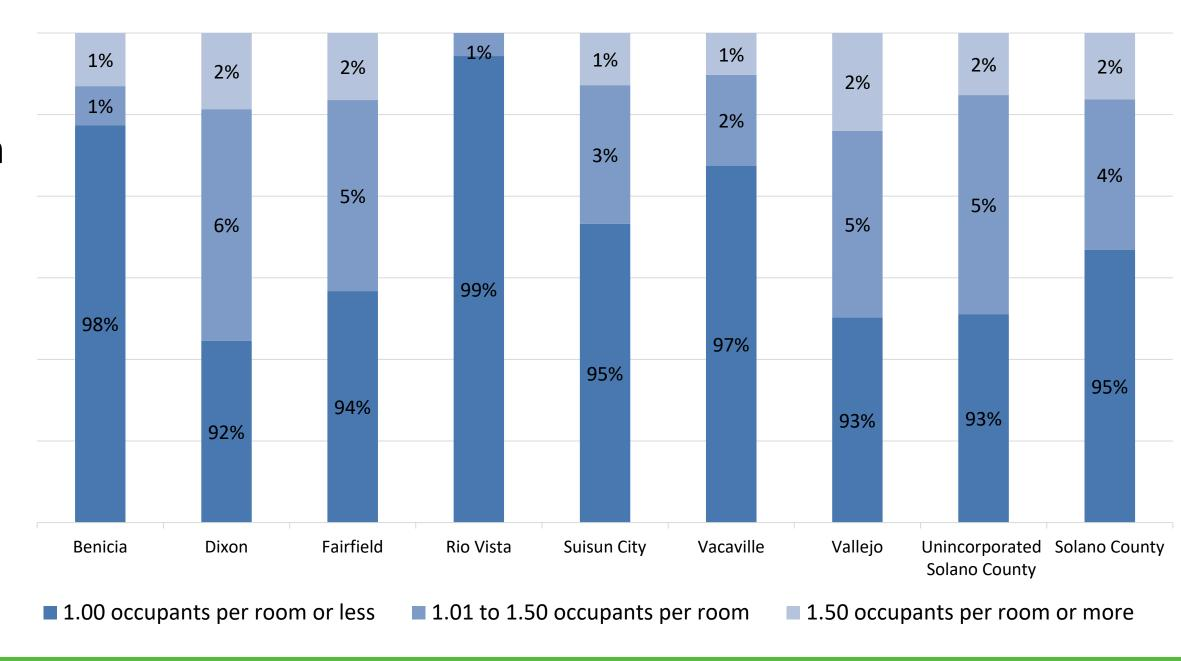


### Overcrowding

- » Overcrowding = More than 1 person per room
- » Severely
  Overcrowded =

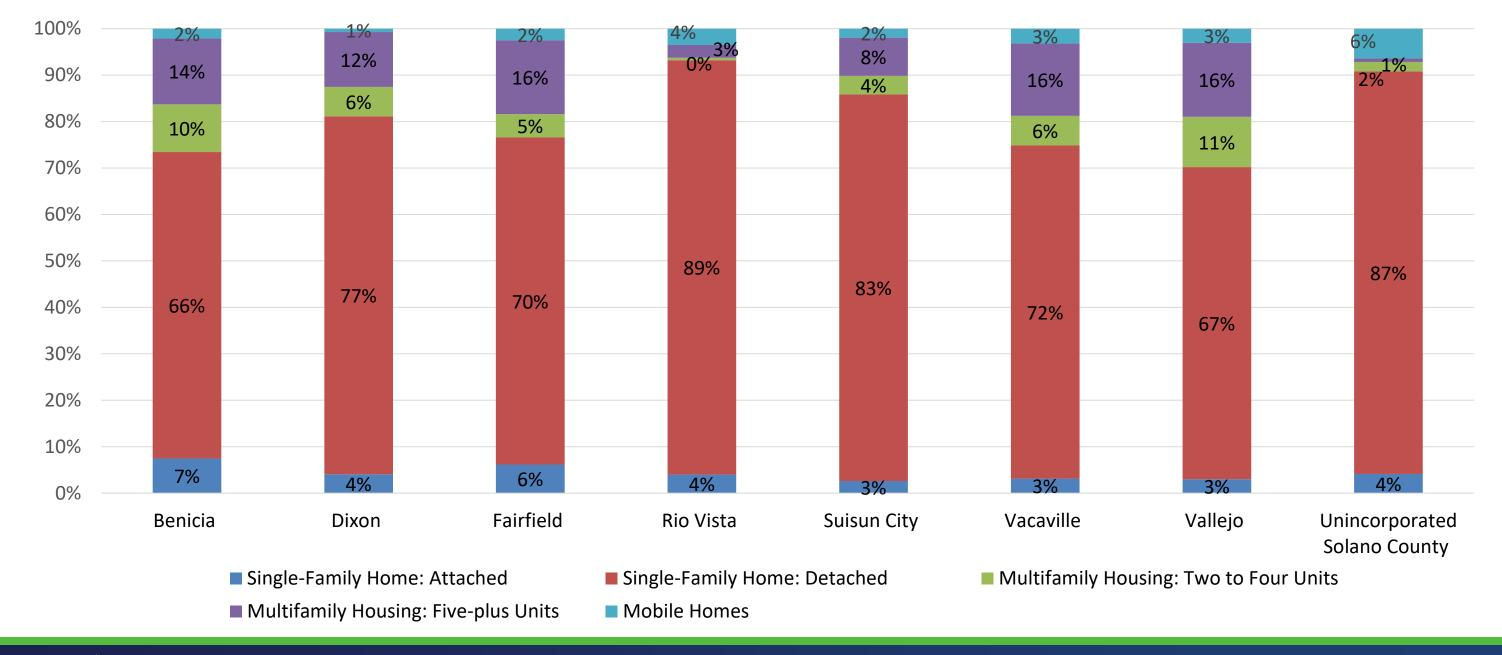
More than 1.5 persons per room

\*excludes bathrooms and kitchens





## Housing types in Solano County

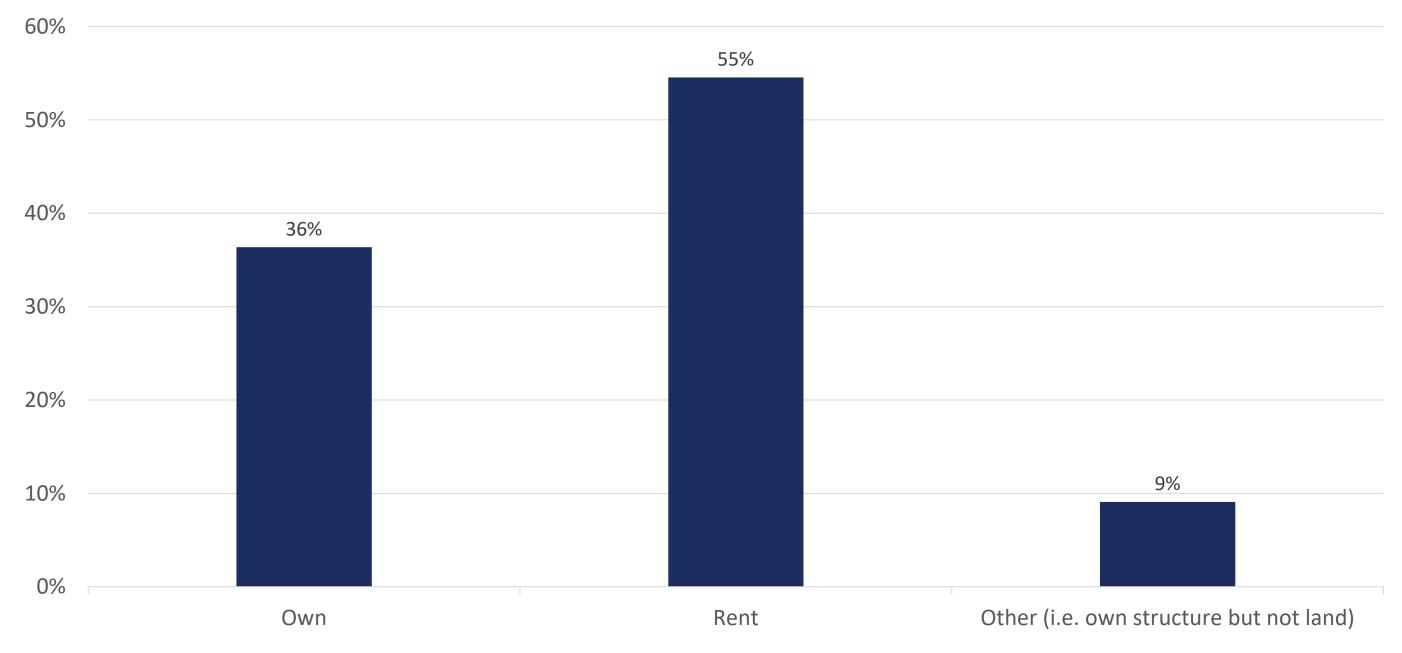




# Polling Questions

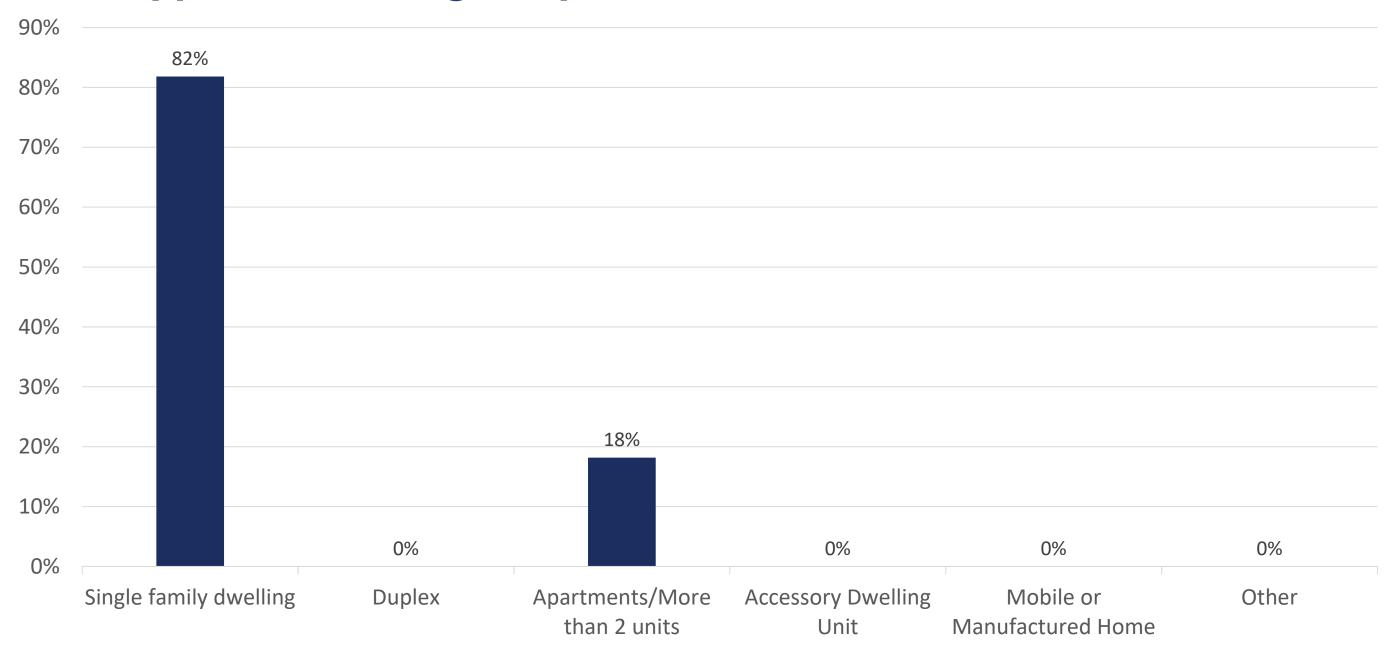


#### Do you own or rent your home?



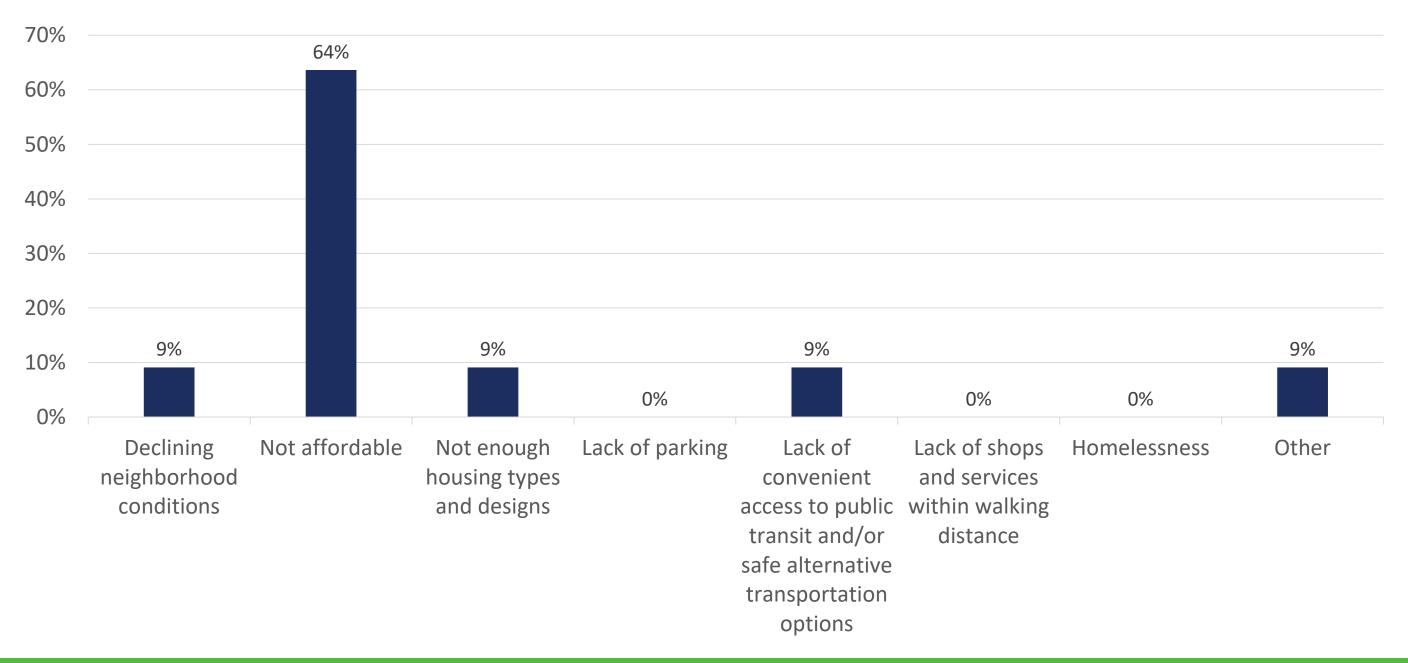


#### What type of housing do you live in?



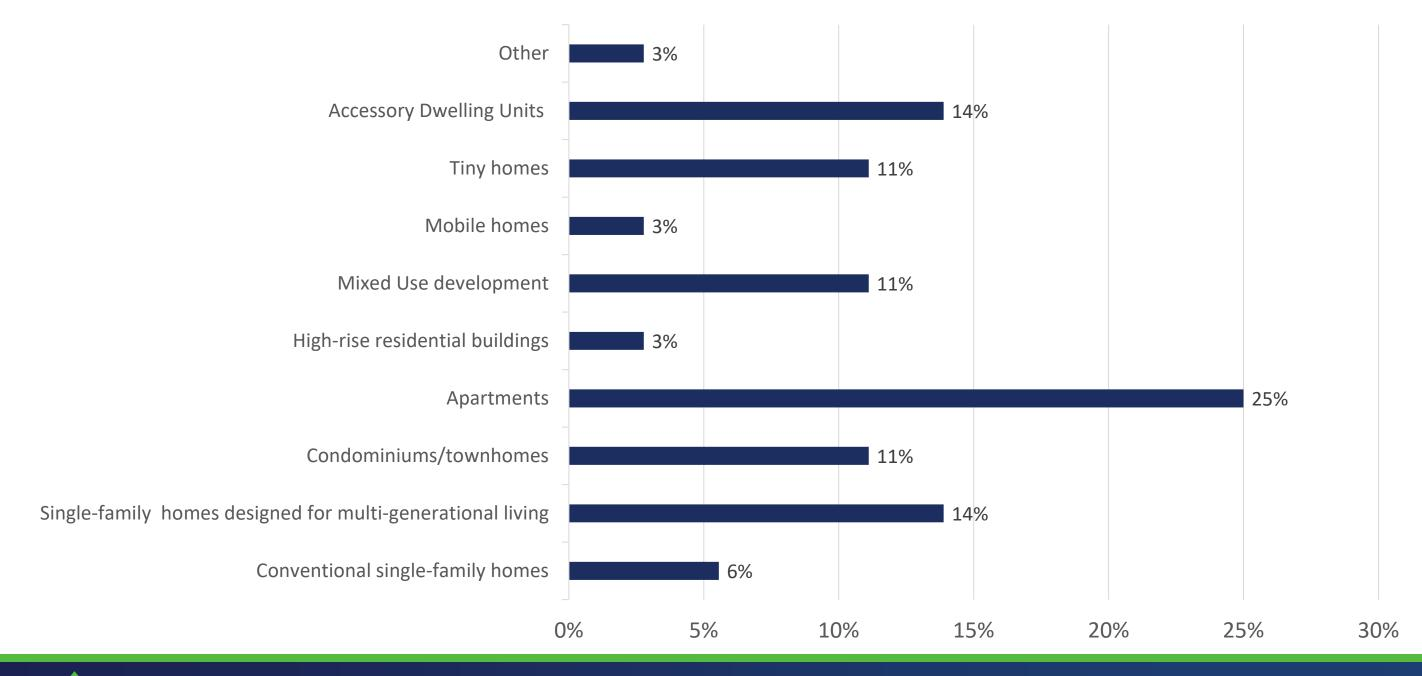


#### What do you consider the biggest issue related to housing?





#### What types of housing is needed?





## Residents Experiencing Homelessness

|        | Variable                        | Sheltered –<br>Emergency Shelter | Sheltered –<br>Transitional Housing | Unsheltered |
|--------|---------------------------------|----------------------------------|-------------------------------------|-------------|
|        | Chronic Substance<br>Abuse      | 34                               | 24                                  | 120         |
| Solano | HIV/AIDS                        | 2                                | 0                                   | 7           |
| County | Severely Mentally III           | 19                               | 27                                  | 212         |
|        | Veterans                        | 17                               | 12                                  | 118         |
|        | Victims of Domestic<br>Violence | 9                                | 13                                  | 89          |

Source:

U.S. Department of Housing and Urban Development (HUD), Continuum of Care (CoC) Homeless Populations and Subpopulations Reports (2019)



#### Seniors

| Jurisdiction                 | Age 65-74 | Age 75-84 | Age 85+ | Percent of Total Population |
|------------------------------|-----------|-----------|---------|-----------------------------|
| Benicia                      | 12.5%     | 5.1%      | 2.2%    | 19.8%                       |
| Dixon                        | 6.7%      | 4.8%      | 1.4%    | 13.0%                       |
| Fairfield                    | 7.2%      | 3.3%      | 1.7%    | 12.2%                       |
| Rio Vista                    | 29.0%     | 14.4%     | 5.5%    | 48.9%                       |
| Suisun City                  | 7.1%      | 2.8%      | 1.8%    | 11.7%                       |
| Vacaville                    | 8.5%      | 3.7%      | 1.8%    | 14.0%                       |
| Vallejo                      | 10.0%     | 4.1%      | 1.7%    | 15.8%                       |
| Unincorporated Solano County | 13.4%     | 5.9%      | 2.2%    | 21.6%                       |
| Total                        | 94.5%     | 44.1%     | 18.3%   |                             |

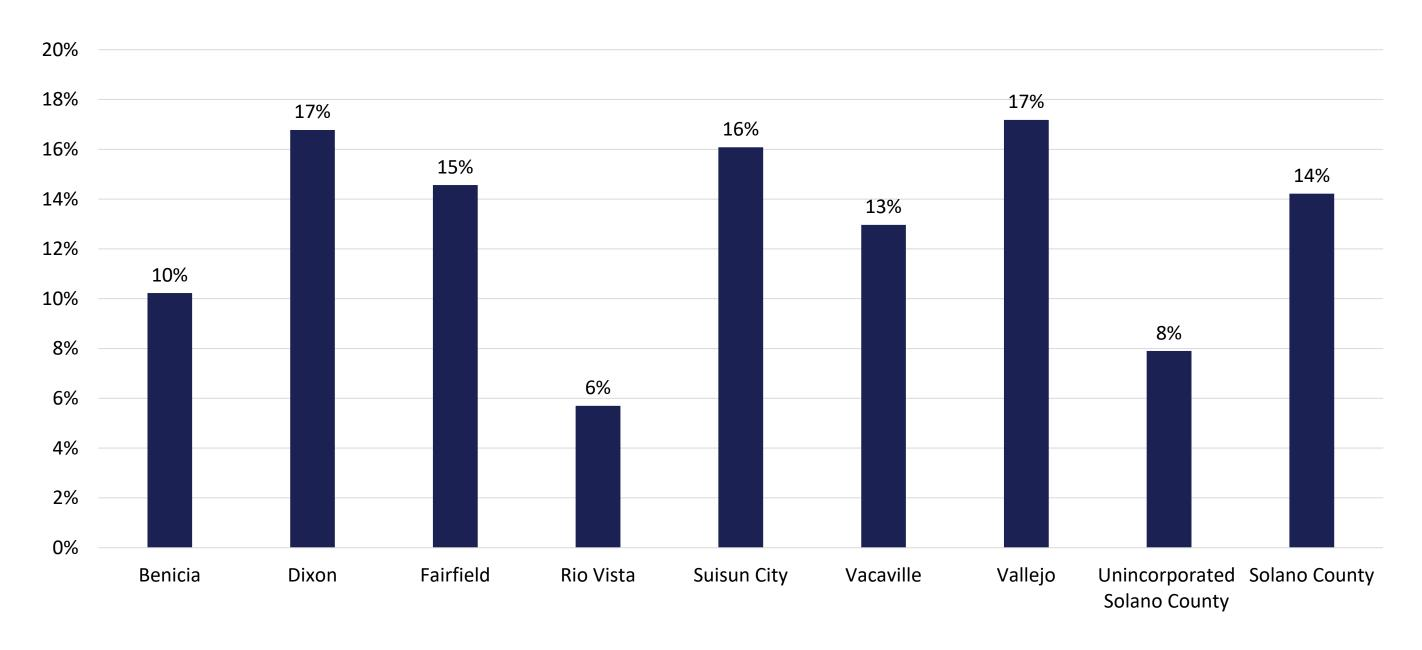


## Residents that have a disability

| Jurisdiction                 | Number of residents with a disability | Percent of Total Population |  |
|------------------------------|---------------------------------------|-----------------------------|--|
| Benicia                      | 3,130                                 | 11.1%                       |  |
| Dixon                        | 2,214                                 | 11.1%                       |  |
| Fairfield                    | 13,038                                | 11.6%                       |  |
| Rio Vista                    | 2,341                                 | 26.2%                       |  |
| Suisun City                  | 3,627                                 | 12.5%                       |  |
| Vacaville                    | 10,709                                | 11.8%                       |  |
| Vallejo                      | 15,100                                | 12.5%                       |  |
| Unincorporated Solano County | 2,483                                 | 12.7%                       |  |
| Solano County                | 52,642                                | 12.3%                       |  |

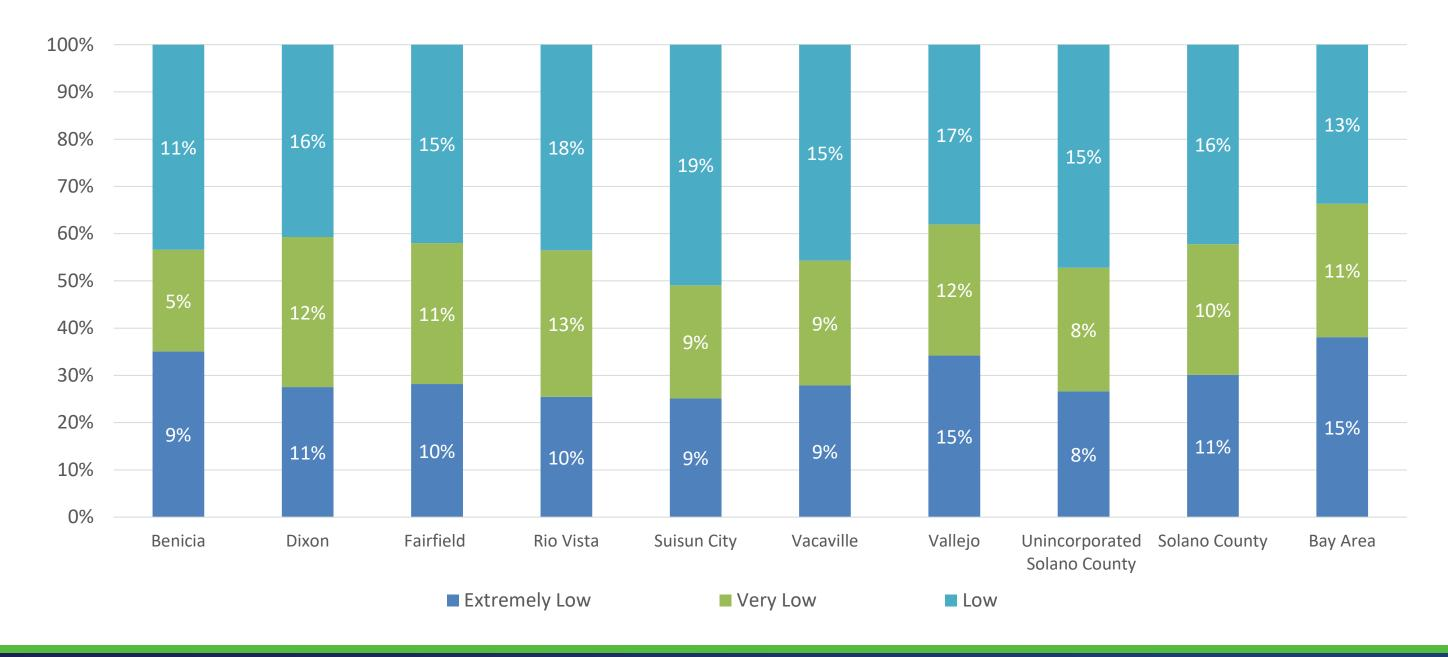


#### Households that are Female-Headed





## Households that are Extremely Low Income

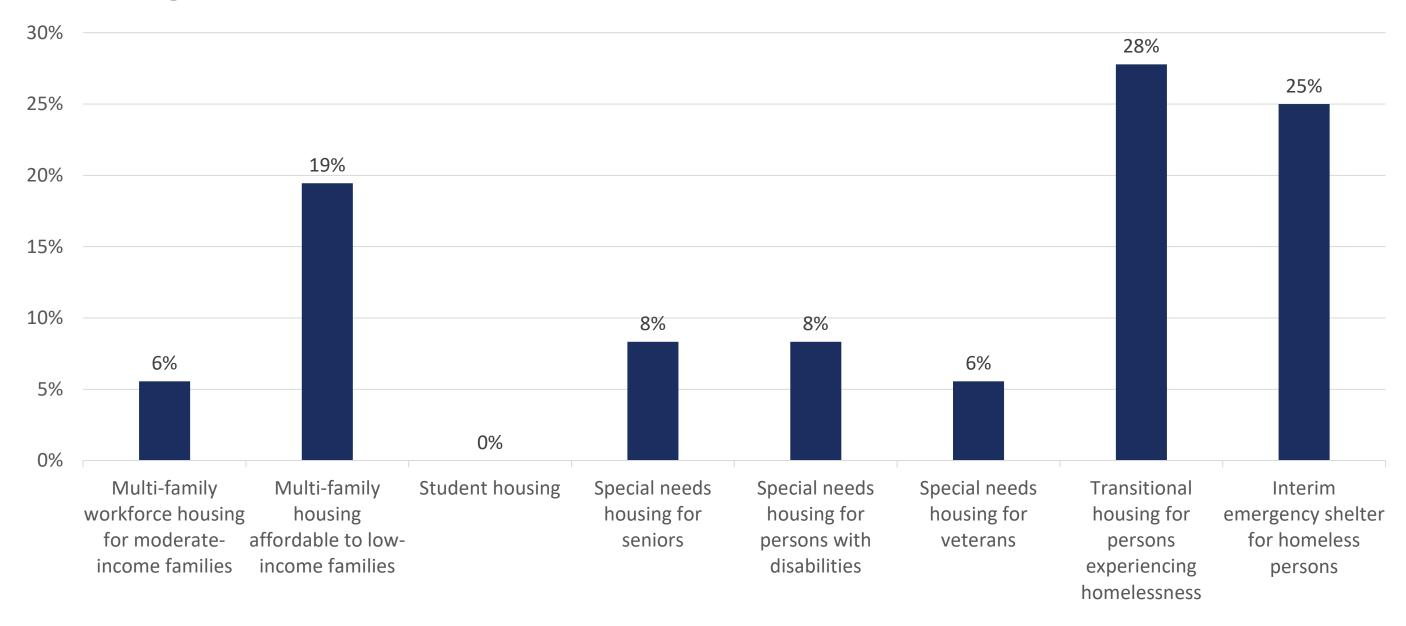




## Polling Questions

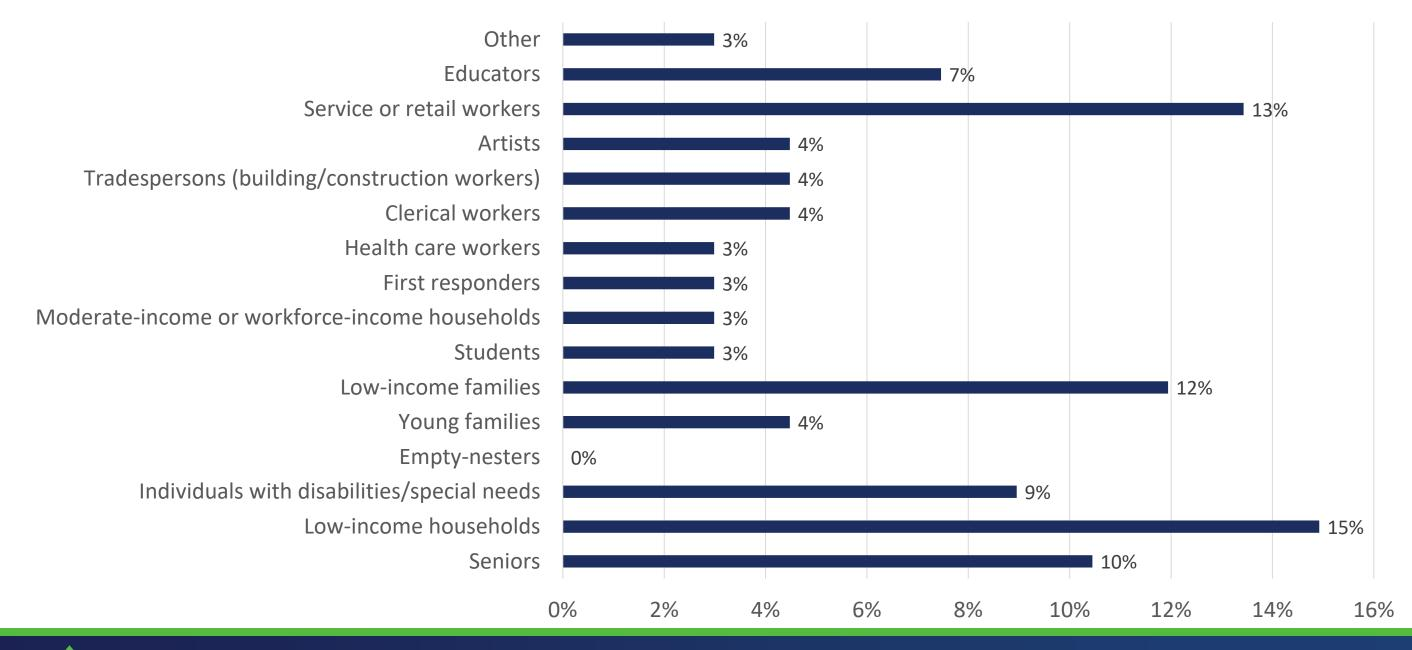


## What populations and income levels are most in need of housing?





## Are there populations that you believe are underserved in the region?





# Safety Element



## Safety Element Updates

- » A mandatory part of the General Plan.
- » Must be updated every eight years along with the Housing Element.
- » Helps protect communities against natural disasters and other public safety concerns.
  - Fires
  - Floods
  - Earthquakes
  - Evacuation issues



#### New Required Content

- » Include details about floods and wildfires, including background information and specific policies.
- » Evaluate how climate change affects hazards locally.
  - Identify risks posed to vulnerable persons and community assets.
  - Assess what is currently available to protect against these threats.
- » More detailed analyses related to evacuations.



## Climate Change in Solano County

- » Increased wildfire activity.
- » More frequent extreme heat and severe weather events.
- » Increased frequency and intensity of droughts and floods.
- » Sea level rise and increased frequency of bayshore flooding.

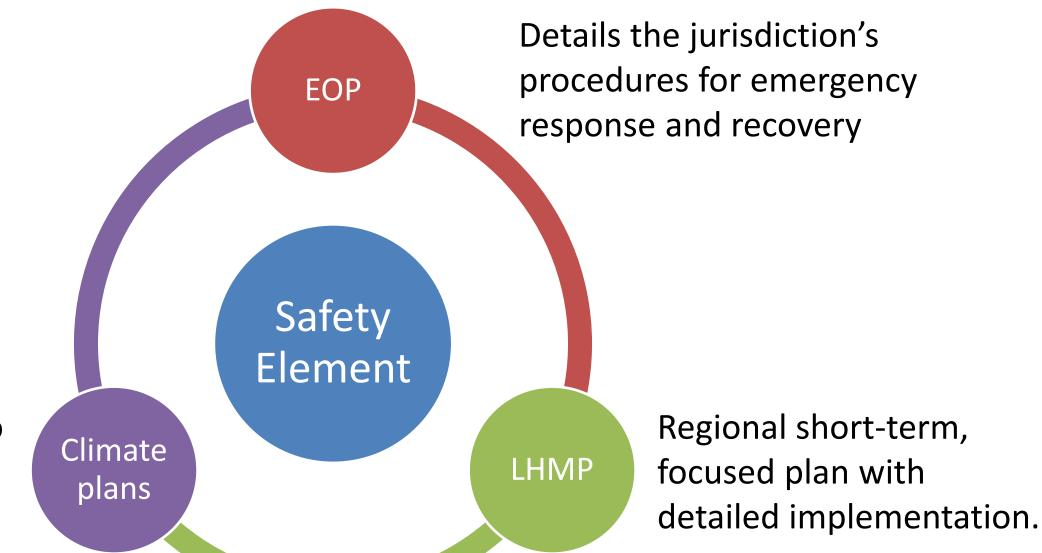


### **Vulnerability Assessment**

- » Identifies who and what in the community may be most harmed by climate change and its effects on natural hazards.
  - At-risk populations.
  - Buildings and infrastructure.
  - Economic activity.
  - Natural systems.
  - Key public services.
- » Foundation for new policies.



## Safety Element and Other Plans



Long-term local plans to help protect against climate-related hazards.



#### **Environmental Justice**

- » What is Environmental Justice?
  - The fair treatment of people of all races, cultures, and incomes with respect to the development, adoption, implementation, and enforcement of environmental laws, regulations, and policies.
- » Required by SB 1000 for some Solano County jurisdictions.
- » Disadvantaged Communities Analysis.
- » CalEnviroScreen 4.0.



## Topics Covered by the EJ Element

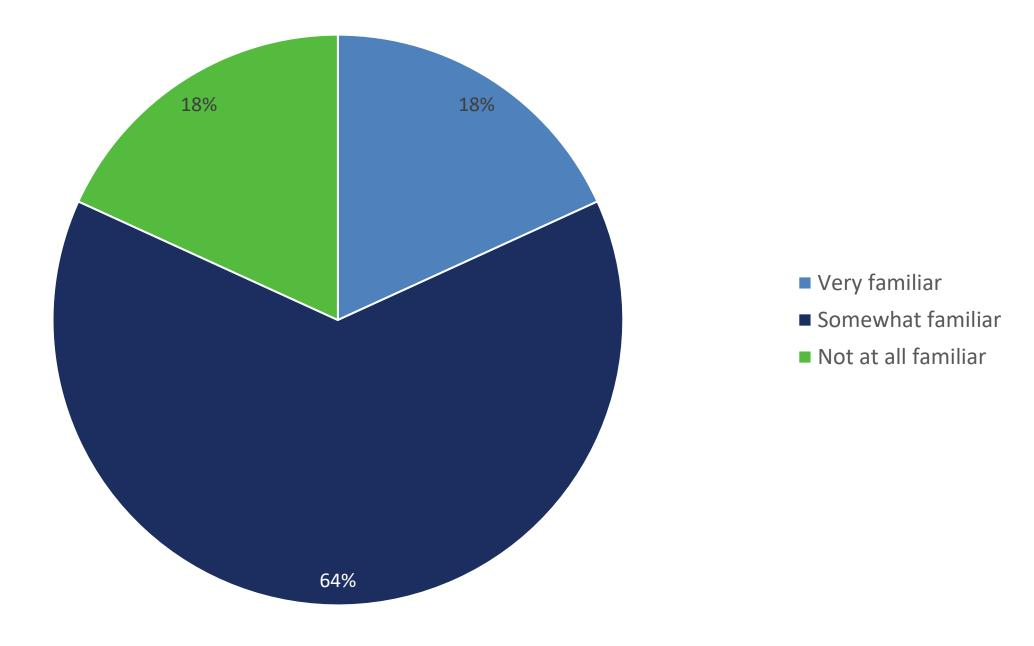
- » Improving air quality
- » Public facilities
- » Food access
- » Safe and sanitary homes
- » Physical activity
- » Unique or compounded health risks
- » Civic engagement in the public decision-making process
- » Prioritizing improvements that address the needs of disadvantaged communities



## Polling Questions

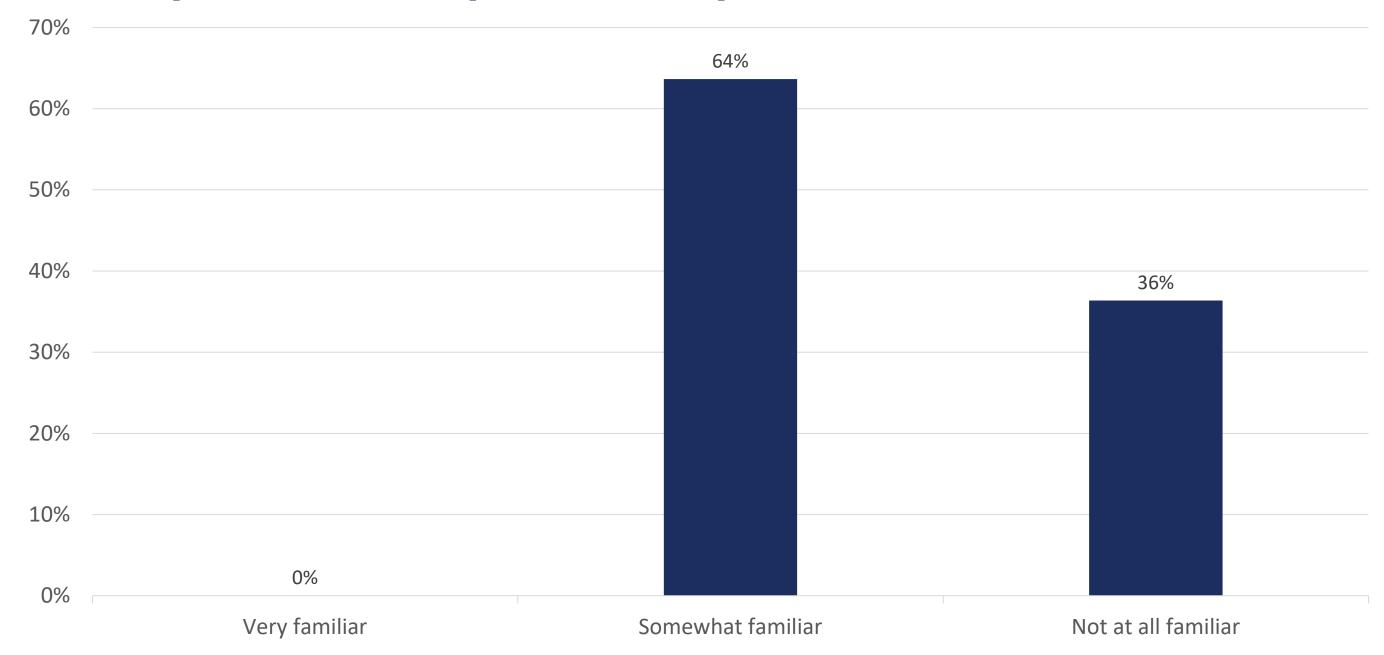


#### What is your familiarity with Environmental Justice Elements?



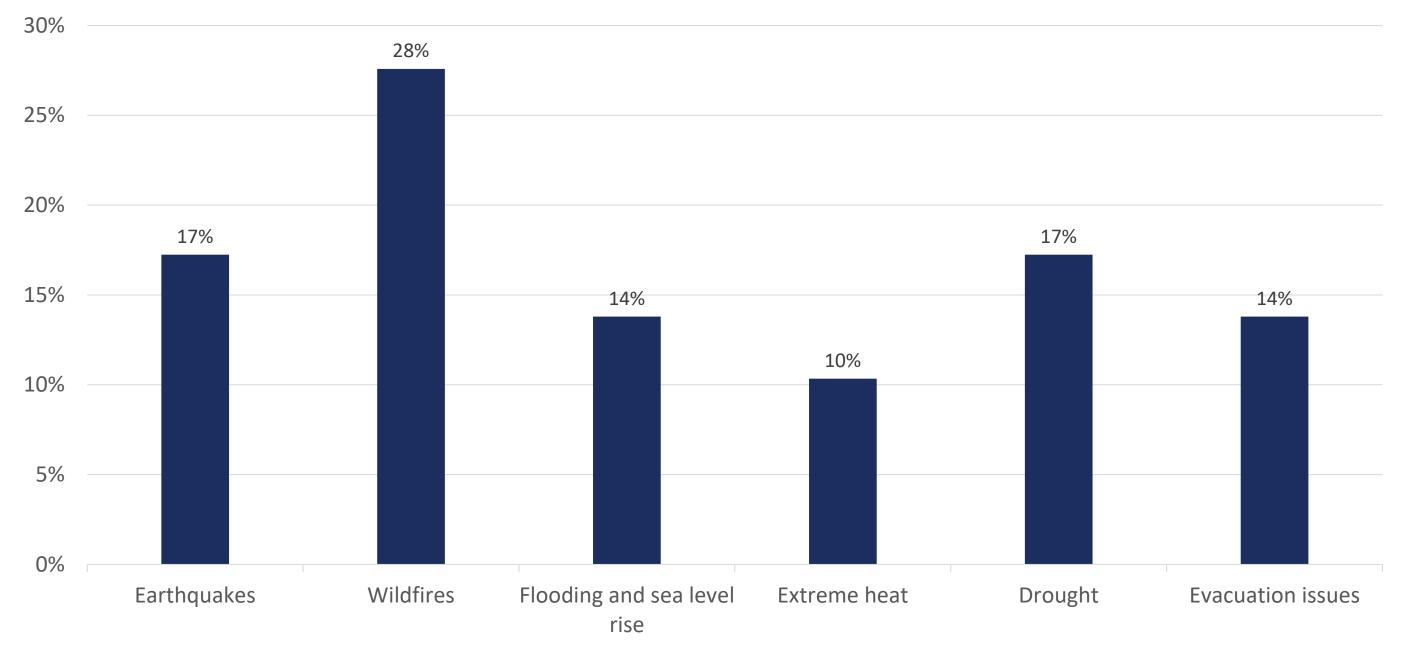


#### What is your familiarity with Safety Elements?



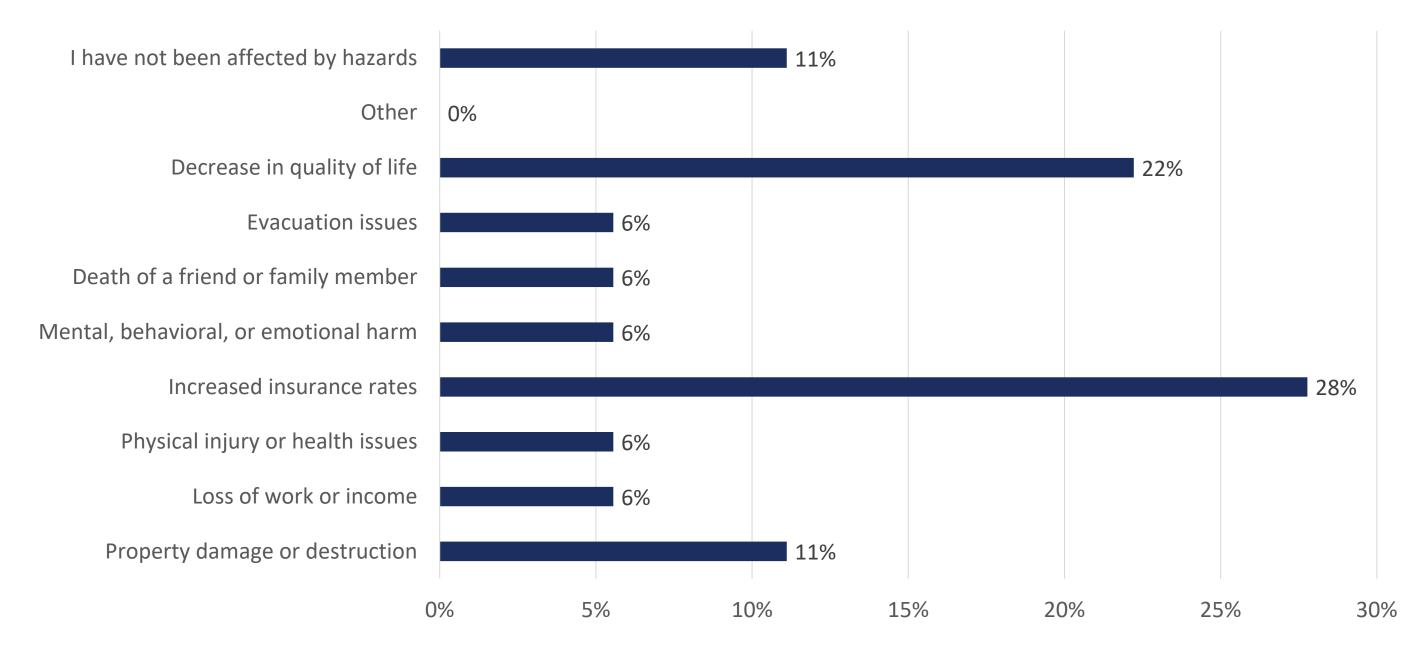


#### What are the greatest hazard concerns to you?



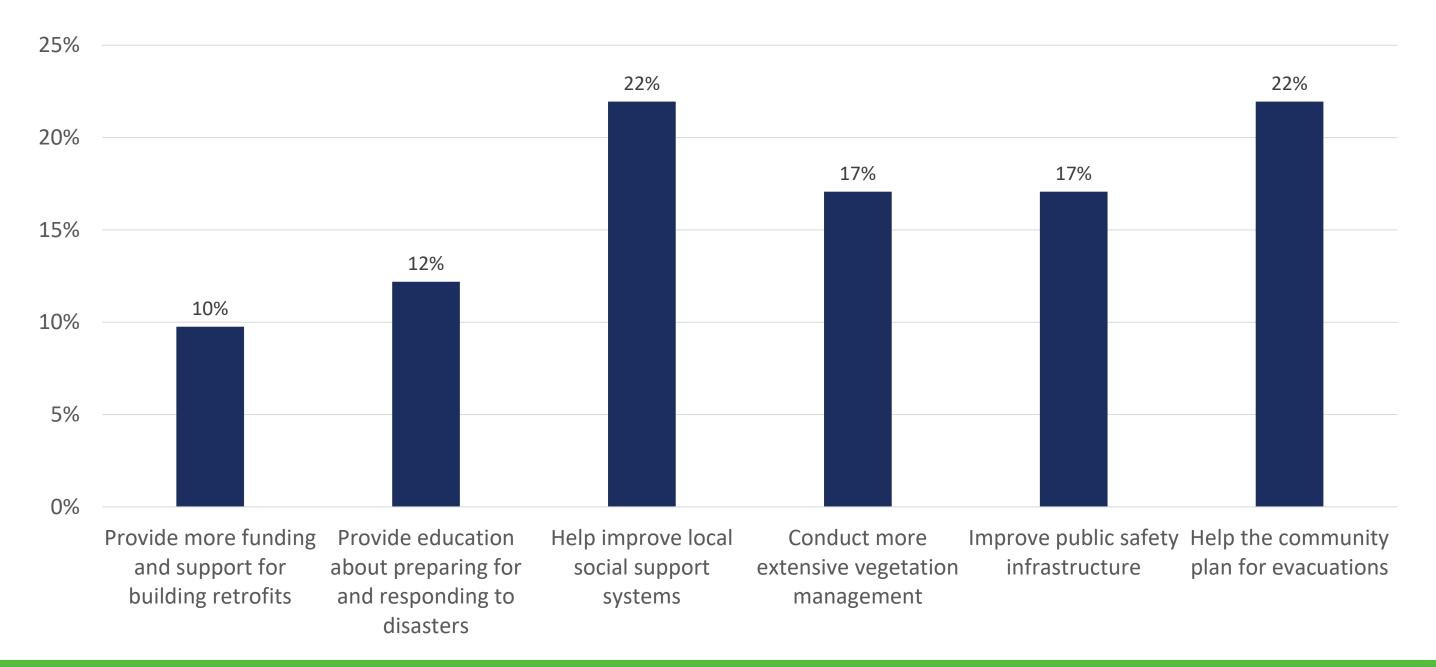


#### How have you been affected by hazards?





#### What should your community do to improve safety issues?





#### Contact

- » Robert Guerrero, STA Project Director
  - rguerrero@sta.ca.gov
- » Jennifer Gastelum, Consultant Team Project Director
  - jgastelum@placeworks.com
- » Website: solhousingelements.com





# Thank You





